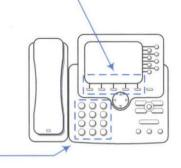
IP Phone

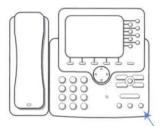
Quick Reference

Note: <u>Bold face underlined text</u> indicates soft keys pressed. The soft keys are located below the screen and there function is indicated on the screen.

Placing a Call

Using the Handset – Pick up the handset and enter the number.





Using the Speakerphone –
Press the Speakerphone button and enter the number.

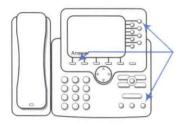
Ending a Call

To hang up, return the handset to the cradle or press **EndCall**.

To hang up while using the speakerphone, press the **Speakerphone button** or press **EndCall**.



Answering a Call



With the Speakerphone — Press the Speakerphone button if unlit. Or, if lit, press <u>Answer</u>, or the flashing <u>Line</u> button

To switch from a current call to a new call, press **Answer** of if the call is ringing on a different line, press the flashing **Line button**.

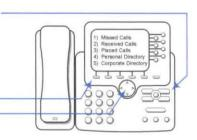
To answer using call waiting, press Answer.

To send a call to your voice messaging, press iDivert.

To autoconnect calls, use AutoAnswer.

Using Directories — Press the Directories button to display the list of directories. Using the soft keys choose between Missed Calls, Received Calls, Placed Calls, Personal Directory or Corporate Directory. Use the soft keys and — Navigation button to move around—

within the directories.



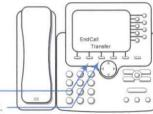
Transferring Calls

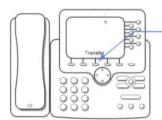
Without answering -

From an active call, press Transfer.

Enter the target number.

Press <u>EndCall</u> to cancel, or press <u>Transfer</u> again to complete the transfer.





After answering -

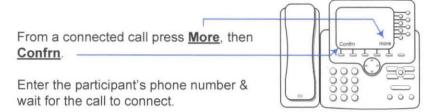
After speaking to the caller, press **Transfer**.

Enter the target number.

Wait for the transfer recipient to answer.

Press <u>Transfer</u> again to complete the transfer or <u>EndCall</u> to cancel.

Starting and Joining a Conference Call



Press **Confrn** again to add the participant to your call.

Repeat to add additional participants.

Viewing the List of Participants

Highlight an active conference.

Press <u>ConfList</u>. Participants are listed in the order in which they joined the conference, most recent at the top.

To remove a participant, highlight the participant's name. Press **Remove**. Only the conference originator can remove participants.

To end your participation in a conference, hang up or press **EndCall**